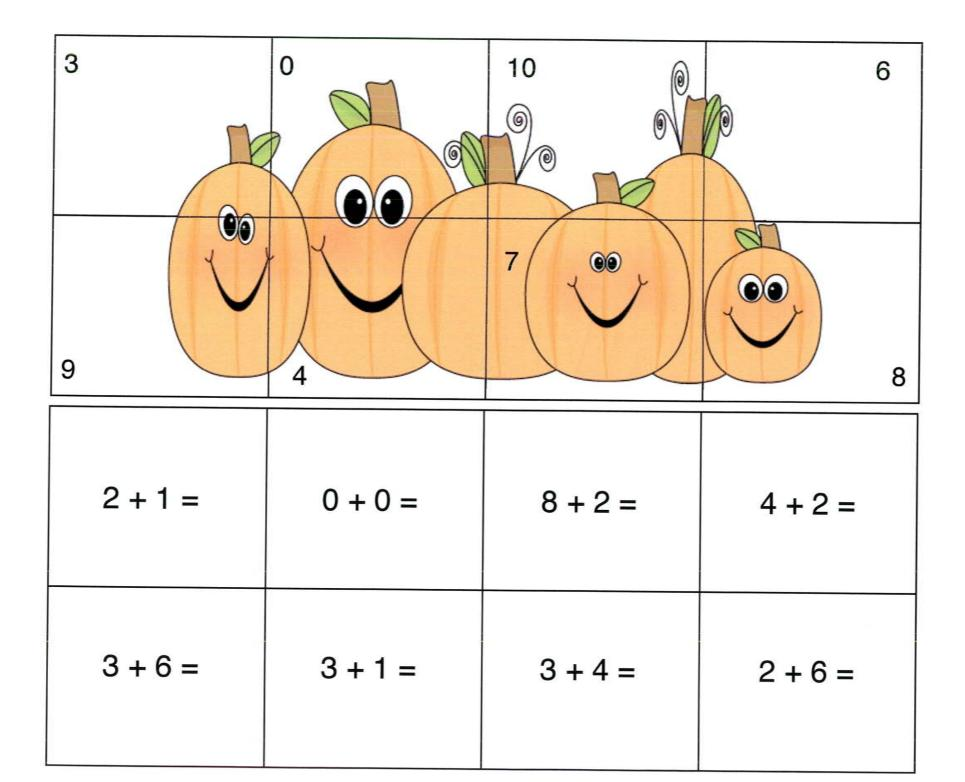


Clipton by Same Shickland

i See Sum Fall Puzzle Pictures ©TeachWithMe.com


Directions:

- You can either run off copies of my templates, laminate and cut out the puzzle pieces and have students re-use the pieces by keeping them in large Ziploc Baggies, or run off a copy for each student, have them cut out the puzzle pieces and arrange them on the equation template.
- If the puzzle does not look correct, then they have the wrong answer and should recheck their work.
- When the puzzle looks correct, they can glue their pieces down.
- I have included a blank equation box template for you to write your own equations in, as well as blank fall puzzle pictures to write the corresponding numeric answers in each box.
- This way you can do addition, subtraction, or even multiplication and division puzzles for older students.
- To switch things up a bit, have students make up their own math puzzles tool




	. 4	


White in your own equatione





white in your own a navera



write in your own answers







Write in your own # 'S